

100 TONGI INDUSTRIAL AREA, GARZIPUR

# SOFTWARE DOCUMENTARY (IT DIVISION)

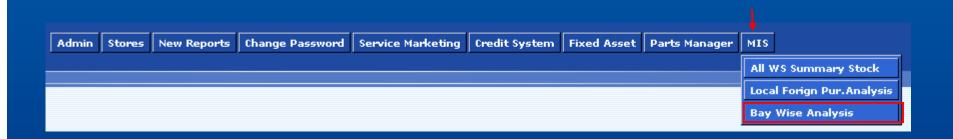
REF: IT CIRCULAR\_REF\_NML\_SE\_IT\_SOFT\_11032012\_25

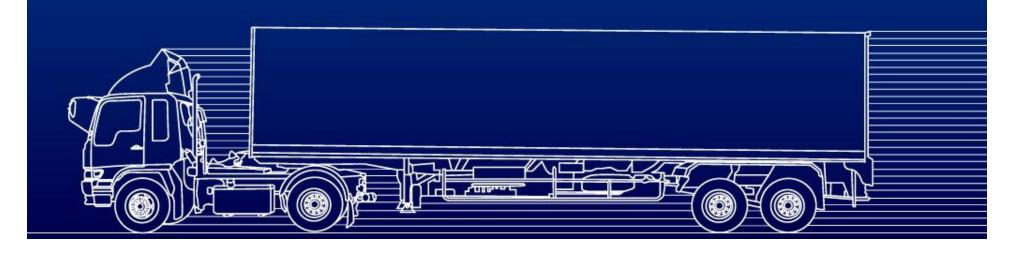
#### **AGENDA**

MIS: Bay wise analysis

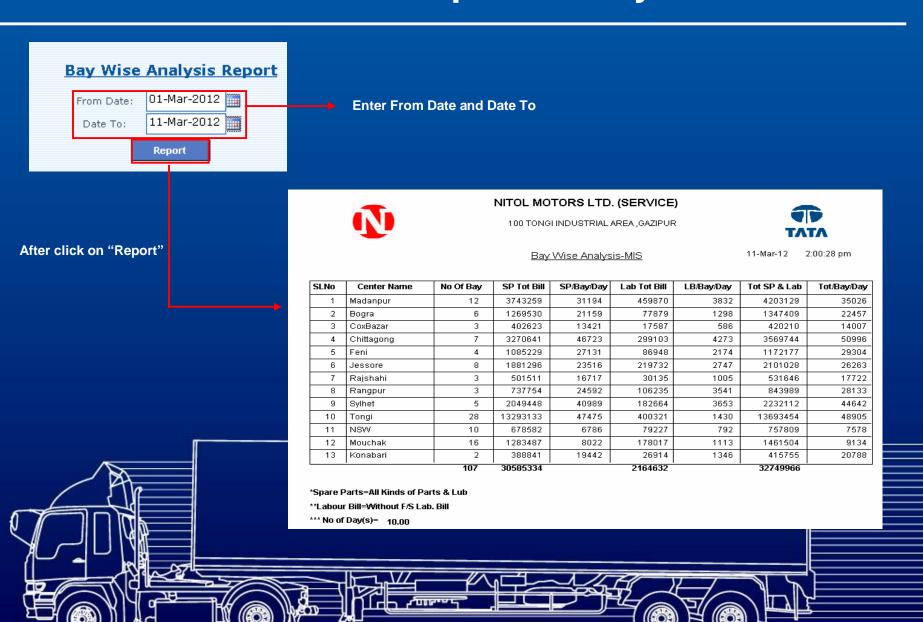


### MIS – Bay wise Analysis





#### MIS – All Workshop Summary Stock



#### MIS – All Workshop Summary Stock



#### NITOL MOTORS LTD. (SERVICE)

100 TONGI INDUSTRIAL AREA ,GAZIPUR



Bay Wise Analysis-MIS

11-Mar-12 2:00:28 pm

SLNo	Center Name	No Of Bay	SP Tot Bill	SP/Bay/Day	Lab Tot Bill	LB/Bay/Day	Tot SP & Lab	Tot/Bay/Day
1	Madanpur	12	3743259	31194	459870	3832	4203129	35026
2	Bogra	6	1269530	21159	77879	1298	1347409	22457
3	CoxBazar	3	402623	13421	17587	586	420210	14007
4	Chittagong	7	3270641	46723	299103	4273	3569744	50996
5	Feni	4	1085229	27131	86948	2174	1172177	29304
6	Jessore	8	1881296	23516	219732	2747	2101028	26263
7	Rajshahi	3	501511	16717	30135	1005	531646	17722
8	Rangpur	3	737754	24592	106235	3541	843989	28133
9	Sylhet	5	2049448	40989	182664	3653	2232112	44642
10	Tongi	28	13293133	47475	400321	1430	13693454	48905
11	NSW	10	678582	6786	79227	792	757809	7578
12	Mouchak	16	1283487	8022	178017	1113	1461504	9134
13	Konabari	2	388841	19442	26914	1346	415755	20788
	•	107	30585334	'	2164632	'	32749966	

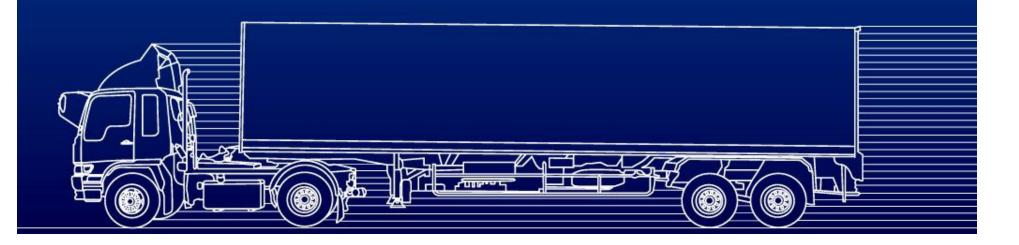
LB/Bay/Day = Labour bill in per Bay per day

SP/Bay/Day = Spare bill in per Bay per day

Tot SP & Lab =Total Spare bill and Labour Bill

Tot/Bay/Day =Total bill in per Bay in per Day

<sup>\*\*\*</sup> No of Day(s)= 10.00



<sup>\*</sup>Spare Parts=All Kinds of Parts & Lub

<sup>\*\*</sup>Labour Bill=Without F/S Lab. Bill

## THANK YOU

